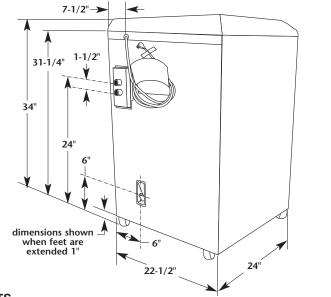
PRODUCT MODEL NUMBERS

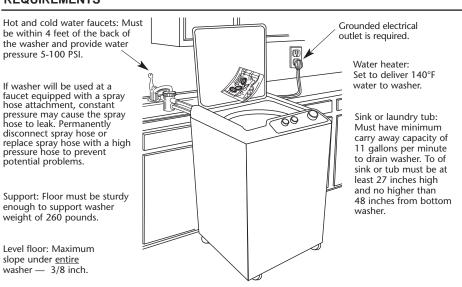
LCR7244D LCR7244H

Electrical: 120-volt, 60-Hz, AC-only, 15- or 20-amp. electrical supply. A time-delay fuse or circuit breaker and separate circuit is recommended.

OVERALL DIMENSIONS

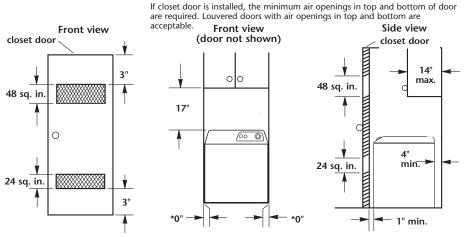


REQUIREMENTS



RECESSED AREA AND CLOSET INSTALLATION

Closet confined area



^{*} Additional clearances for wall, door and floor moldings may be required.